



Article Assessing the Traveling Risks Perceived by South African Travelers during Pandemic Outbreaks: The Case of COVID-19

Pia Antoinette Plank¹, Luís Filipe Gomes¹, Paulo Caldas^{2,3,4}, Miguel Varela^{2,5} and Diogo Cunha Ferreira^{6,*}

- ¹ School of Economics, University of Algarve, 8005-139 Faro, Portugal; pia.plank15@gmail.com (P.A.P.); lgomes@ualg.pt (L.F.G.)
- ² Business and Economic School, Instituto Superior de Gestão, Av. Mal. Craveiro Lopes 2A, 1700-284 Lisbon, Portugal; paulo.caldas@isg.pt (P.C.); miguel.varela@isg.pt (M.V.)
- ³ CEG-IST, Instituto Superior Técnico, University of Lisbon, Av. Rovisco Pais 1, 1040-001 Lisbon, Portugal
- ⁴ Centre for Local Government, UNE School of Business, University of New England, Armidale, NSW 2350, Australia
- ⁵ CEFAGE, Faculdade de Economia, Universidade do Algarve, Campus of Gambelas, 8005-139 Faro, Portugal
- ⁶ CERIS, Instituto Superior Técnico, University of Lisbon, 1040-001 Lisboa, Portugal
- * Correspondence: diogo.cunha.ferreira@tecnico.ulisboa.pt; Tel.: +351-914-002-144

Abstract: The unprecedented global health crisis caused by COVID-19 is undoubtedly having a major impact on international tourism for two reasons. While the imposed travel restrictions have discouraged people from traveling, travelers are struggling with growing anxiety in coping with the new travel environment. We address the changing risk perceptions of travelers in the wake of the COVID-19 pandemic. Our primary objective is to identify and weigh significant emerging travel risks and develop a Risk Score Index to measure destination performance and strategic interventions for South African travelers. In this case, we used MACBETH and web-Delphi to construct that index with the help of 32 experts in the field. We found that the risks perceived by tourists are multifaceted and encompass categories, such as additional costs, exchange rates, and reimbursement-related factors. These three criteria are most important to the general perception of travel risk. We applied the developed risk assessment index to five destinations to assess their performance relative to the identified risks. The UK was the best-performing country.

Keywords: traveling risks perception; COVID-19; multicriteria decision analysis; South Africa

1. Introduction

The tourism industry has faced various infectious diseases (e.g., swine flu, severe acute respiratory syndrome (SARS), avian flu, and Ebola), whereby the adverse effects were isolated to specific countries or regions [1]. However, since the outbreak of the COVID-19 (COVID-19 is a respiratory disease caused by a coronavirus (SARS-CoV-2), discovered in late 2019 in China) strain on the novel coronavirus in Wuhan, China, in early January 2020, the spread has reached all corners of the globe [2]. The outbreak caused the World Health Organization (WHO) to declare it a pandemic on 11 March 2020 [3]. This virus has devasting and possibly long-lasting effects on travel and tourism [4]. However, most relevant to this research paper is the effect of international, regional, and local travel restrictions, drastically affecting local and national economies, particularly how these effects impact tourism [5]. International air travel slowed down rapidly as many countries decided to impose travel bans, close their borders, and introduce quarantine periods causing international travel to decline at a phenomenal rate [6]. Essentially, all parts of the hospitality industry value chain were left at a stand-still with the canceling of events, the closure of accommodations, and the shutdown of many tourist attractions, which affected all other parts of the supply chain [7]. The unprecedented outbreak of COVID-19 has been a painful reminder of how susceptible tourism is to various risks and threats [8].



Citation: Plank, P.A.; Gomes, L.F.; Caldas, P.; Varela, M.; Ferreira, D.C. Assessing the Traveling Risks Perceived by South African Travelers during Pandemic Outbreaks: The Case of COVID-19. *Sustainability* 2023, *15*, 9267. https://doi.org/ 10.3390/su15129267

Academic Editors: Lóránt Dénes Dávid, Laszlo VASA and Setiawan Priatmoko

Received: 3 May 2023 Revised: 29 May 2023 Accepted: 31 May 2023 Published: 8 June 2023



Copyright: © 2023 by the authors. Licensee MDPI, Basel, Switzerland. This article is an open access article distributed under the terms and conditions of the Creative Commons Attribution (CC BY) license (https:// creativecommons.org/licenses/by/ 4.0/). The United Nations World Tourism Organization [9] remarks that COVID-19 caused over a 70% decrease in tourist traffic in 2020 compared to the previous year. Furthermore, the World Travel and Tourism Council (WTTC) predicted that the pandemic would result in US \$22 billion worth of economic damage to the global tourism market [10]. The need for a rapid adjustment of the tourism industry, both structurally and functionally, becomes clear, as tourism providers will need to change their usual way of doing business and provide information to assist tourists in planning and taking trips in 2022 and the future. It is due to the uncertainty around the conditions the tourist will face at the destination and the possibility of negative consequences related to the decisions taken [11]. Even if the disease is contained, the perceptions of risk and lack of feeling safe may persist and deter people from traveling soon [12].

Thus, some questions arise: What will the new trends look like when travel resumes? What new potential tourism behaviors, specifically tourist perceived risks, could emerge? As previously seen in other cases [1,8,13], after a crisis occurs, new tourist concerns, apprehensions, and demands shape the tourism market. Of particular interest to tourism researchers in the current pandemic climate is the influence of the public health crisis of COVID-19 on the risk perceptions of travel customers and how these risk perceptions will potentially influence their postcrisis travel behavior. It is considered imperative to predict the trajectory of change in tourist behavior to help tourism managers ideally respond to the situation.

In travel and tourism literature, risk has often been examined using virtually the same classification system [14]. Typically, scholars have divided the types of perceived risks with buying general products or services as financial, physical, performance, social, psychological, and time/convenience [15]. This typology and classification in the tourism literature, based on risks in general and not necessarily relevant to travel, may be overly broad and prevent appropriate managerial responses. For example, assessing the case of "psychological risk" from prior literature could range from "a disappointing travel experience" [16] to "a vacation not reflecting the traveler's personality or self-image" [17]. Both meanings could require separate tourism management responses. Therefore, it denotes a limitation to using risk categories borrowed from nontravel-related literature, commented on by Dolnicar [18]. The author suggested that using standard risk inventories might not be a good foundation for studies of perceived risk in the tourism context. More market-driven knowledge and insight are required into the nature of tourists' fears and the components therein. If not, there remains only a generic and broad typology of factors comprising each category of risks that may significantly affect travel intentions, making it difficult for travel managers to develop appropriate strategies to calm the concerns of prospective travelers [14,18]. It is incredibly considerable since the outbreak of the COVID-19 pandemic as prior literature has suggested that health crises have significant impacts on the risk perceptions of tourists [1], thereby identifying a literature gap in the tourism field.

Travelers should be aware of the anticipated threats they may encounter while leaving their home country, such as South Africa, for another nation. By evaluating perceived risks, people may better comprehend potential safety and security issues they could run into while traveling or at their destination. This includes being informed of any travel warnings, political unrest, crime rates, or other unique safety issues related to the location. Travelers may safeguard their personal safety and security while overseas by weighing the dangers involved in their trip and taking the appropriate measures and decisions. Different health hazards and precautions may apply while traveling from South Africa to another nation. By evaluating perceived risks, people can better comprehend potential health concerns including endemic illnesses, immunization requirements, or particular health precautions associated with their travel location. Travelers can make the required medical preparations, obtain the necessary shots or drugs, and safeguard their health while overseas by being aware of these hazards. Each nation has its unique set of laws and rules, so visitors should weigh the apparent dangers of abiding by the law. People should be informed of any legal requirements or possible threats they may encounter in their destination country when traveling abroad. This includes being aware of any relevant local laws, customs rules, visa requirements, or other legal concerns. Travelers may make sure they abide by local regulations, prevent legal issues, and have a smooth and trouble-free vacation by assessing these risks. Individuals can increase their cultural sensitivity and understanding by evaluating the perceived dangers associated with international traveling. It enables visitors to comprehend and appreciate the traditions, customs, and cultural norms of their location. Travelers may connect with the local community in a courteous manner, avoid unintentionally offending them, and promote healthy cultural relations by being aware of any potential cultural dangers or misconceptions. Finally, if one wants to plan and be prepared for an international trip, it is helpful to assess anticipated hazards. It entails being aware of any potential dangers associated with travel, delays in travel, or unplanned circumstances. Travelers may more successfully plan their trip, create backup plans, and be ready to manage any unforeseen circumstances that may occur while on their vacation by evaluating these risks. In short, people may make educated judgments, take the required safeguards, and guarantee a safe, secure, and culturally appropriate travel experience by evaluating anticipated dangers before leaving their home country. It enables passengers to reduce potential hazards, adhere to regulatory obligations, safeguard their health, and take pleasure in their journey stress-free.

Designing intelligent responses, protocols, and processes to decrease the adverse effects of COVID-19 on the tourism industry could start with determining where and why travel consumers may have feelings of uncertainty and risk when it comes to traveling [4,19–21]. Being equipped with the results of a Multicriteria Decision Analysis (MCDA) and Delphi multimethodology may be a step towards identifying which aspects of the travelers' sentiments need to be addressed and prioritized to get tourism up and running again. The model built should allow different destinations' and risk interventions' effectiveness and performance to be measured in terms of the perceived travel risks of a sample of South African travelers. In the same way, the model can be extended or adapted to our countries and their inhabitants, who likely have different risk perceptions than South African travelers. That is why such research may be helpful, relevant, and a virtuous contribution to the literature in the current pandemic climate. In fact, although the risks have been extensively identified by other researchers, the importance of each to travelers is far from being understood. Such importance may clearly depend on the individual's characteristics and, ultimately, on their home country. As far as we know, no other study has been devoted to the case of South African travelers.

This research aims primarily to provide a way of reflection by identifying and weighing risk factors in tourists' perception of risk when traveling internationally during a pandemic. We use South Africa as the case study. To the best of our knowledge, this work is unique and the first of its kind. To reach such a goal, we develop a weighted multicriteria risk evaluation model that includes different risk factors representing the perceived risks of South African travelers regarding international travel during the current pandemic climate. The objectives include (1) a contribution to a better understanding of the current risk perceptions held by travelers in the current pandemic situation using a Delphi survey; (2) developing a tool by which destinations and future interventions to address risk perceptions can be evaluated against, through the weighting of different risk criteria using MCDA; and (3) the application of a multimethodology combining Delphi-based procedures and MCDA models (namely, MACBETH) to the theme of perceived travel risk, innovatively contributing to the research field.

2. Literature Review

In this section, we conduct a narrative review of the most relevant studies dealing with the perceived risks of traveling abroad. In Section 2.1, we start by contextualizing the concept of "perceived risks" given their impact on customer behavior, especially in tourism. Our search was based on a collection of studies from the 1990s onwards, after searching in databases such as Scopus and ScienceDirect with keywords "perceived risks[s]"

and "tourism" (the Boolean AND is necessary). Of about 22,000 initial entries, we ended up with just over 20 papers, of which 4 were focused on COVID-19 (reviewed and detailed in Section 2.2), after applying the principles of the PRISMA method. Exclusion criteria included (but were not limited to): not written in English, full paper unavailable, journal not included in Web of Science, and paper not focused simultaneously on tourism and traveler-perceived risks. For those papers published after 2020, we only considered the ones devoted to COVID-19 as this is the core of this manuscript.

2.1. Perceived Risk

Perceived risks play an important role in consumer behavior, generally (Bauer, 1960) [22] and in the context of tourism [23]. Bauer [22] notes that consumer behavior involves risk in that the consumers' actions will produce outcomes that they cannot approximate with any certainty. Some of these may be unpleasant, thus, introducing the notion of perceived risk and uncertainty into the concept of buying behavior. Perceived risk is often defined as *"the individual's perceptions of the uncertainty and negative consequences of buying a product (or service)"* [24]. As described in the tourism context, one can understand it as the tourists' perception of uncertainty and possible adverse consequences resulting from the consumption of tourism offerings. Risk perception is paramount in the tourism decision-making process [13,16]. When travel customers decide, they will perceive the risks associated with purchasing the tourism product, as the perception of risk impacts consumer behavior which, in turn, influences purchase choice [23].

Even though there are different conceptualizations of perceived risks and their dimensions within the literature, they all build upon a considered probable loss resulting from choosing with uncertainty between tourism offerings [25,26]. Tsaur et al. [27] defined tourist risk perception as the possibility of an adverse situation arising at the destination, while Sonmez and Graefe [16] define tourist risk perception as the risk value perceived by a tourist in travel situations. Tourist risk perception is defined by Fuchs and Reichel [28] as the potential danger that is associated with the trip and which may change decisions around travel if it exceeds an acceptable level for the specific individual. Maser and Weiermair [29] define it as a function of uncertainty and its consequences, with some consequences being more pleasing to the tourist than others. Whether real or perceived, the presence of risks influences tourism travel plans and travel behavior [17,30]. This risk presence can be affected by the personal characteristics of the individual [16,17], previous travel experience [16,31], gender [32], educational level [16], nationality [32], and cultural differences [33]. Having this in mind, tourism risk perception is generally understood as the subjective assessment of risks associated with traveling, but highly dependent on nondiscretionary dimensions.

Tourists are sensitive to crises, and an increase in fear, tension, and confusion is expected. Tourist behavior can be understood as a combination of internal factors (such as motivations, attitudes, and beliefs) and external factors (economic environment, sociocultural environment, and security, to name a few), and results from processing stimuli evaluated according to internal characteristics and personal preferences and external variables that mediate perceptions and decisions [34]. The perceived risk may exacerbate anxiety and the tourist's negative evaluations of traveling, thus affecting their intentions to travel negatively [24]. The avoidance of specific tourism products may be explained by Cognitive Dissonance [25]. This dissonance arises from the tourists' attempts to nego-tiate between their intrinsic travel motives and their desire to mitigate the adverse effect of their consumptive behaviors, implementing risk-reduction processes to place the risk factors within an acceptable threshold to alleviate the Cognitive Dissonance. It may potentially result in tourists postponing their travel plans, re-evaluating their destination choice, and attempting to find alternatives that lessen the perceived risk or cancel their trip altogether—thus, having a discernible impact on the choices made by tourists [20].

Although initially introduced in consumer behavior theories, "tourism risk perception" has received wide attention from researchers in the tourism field since the 1990s. Roehl and Fesenmaier [17], pioneering such research, have argued that certain levels of risk are

involved in travel processes, tourist destinations, and tourism activities. Ever since many studies have emerged that use the risk perception concept to explain the naming of risk dimensions and their impact in various contexts of travel and tourism [35–39].

Prior literature has focused on the relationship between tourist risk perception while traveling and the respective postvisit behavior intention regarding revisiting and recommending, as well as loyalty intentions [35,39–41]. Furthermore, tourist risk perceptions' effects have also been studied on various themes, including destination image [38], attitude, and satisfaction [35]. The relationship between tourist risk perception and satisfaction has received considerable attention in consumer behavior studies. Results indicate that a high level of perceived risk decreases customer satisfaction and negatively influences customer repurchase intention [42,43]. Therefore, researchers have identified four major risk factors relevant to tourism: (1) war and political instability, (2) health concerns, (3) crime, and (4) terrorism (Floyd et al., 2004). Risks linked to terrorism and political instability have influenced travel intentions among even experienced travelers [13,30]. Health concern risks have also received wide attention [44,45], and crime is also present in the literature [46]. These prior studies on travel risks are plentiful and usually follow different research streams. One such stream focuses on risk perceptions at specific travel destinations [28]; another on specific tourism events, such as the Olympic Games [47]; and another after events violating personal security, such as terrorism [13]. A further research stream has approached the effects of perceived risk on travel, travel intention, and travel satisfaction [16,24,35,39].

Table 1 presents a summarization of previous research on tourist risk perceptions. It shows the article title to provide context and depicts the different risk factors found relevant in different studies and how they are grouped into categories and dimensions.

Authors	Article Title	Risk Categories	Risk Dimensions
Roehl and Fesenmaier [17]	Risk perceptions and pleasure travel: An exploratory analysis	Physical–equipment risk Vacation risk Destination risk	Destination-related Vacation-related Time risk; satisfaction risk; financial risk; Psychological risk
Tsaur et al. [27]	Evaluating tourist risks from fuzzy perspectives	Transportation Law and order Hygiene Accommodation Weather Sightseeing spot Medical support	Safety of transportation; convenience of telecommunication facilities; safety of driving Political instability; possibility of criminal attack; attitude of locals Infectious disease; hygiene of catering conditions Hotel fire control system; hotel security system Difference of weather change; possibility of natural disasters Safety of recreational facilities; quality of management staff Degree of assistance available in case of an accident; completeness of medical service system
Simpson and Sigauw [14]	Perceived travel risks: The traveler perspective and manageability	Physical risk Performance risk Psychological risk Financial risk Social risk	Health and well-being; criminal harm Transportation performance; travel service performance; travel and destination environment Generalized fears Monetary concerns; property crime Concern for others; concern about others

Table 1. Previous literature on perceived travel risk.

Authors	Article Title	Risk Categories	Risk Dimensions
Dolnicar [18]	Understanding barriers to leisure travel: Tourist fears as a marketing basis	Political risk Health risk Environment risk Plan risk Property risk	Terrorist attacks; unstable political environment Healthcare access; life-threatening diseases Natural disasters; landslides Unreliable airlines; inexperienced operations Theft; luggage loss
Jonas et al. [45]	Determinants of health risk perception among low-risk-taking tourists traveling to developing countries	Environmentally induced risk factors Semi-controlled risk factors Fully controlled risk factors	Water quality; healthcare; food safety; disease; infection Physical injuries; safety; environmental–physical conditions Sexual and drug abuse health risks
Boksberger et al. [36]	Multidimensional analysis of perceived risk in commercial air travel	Financial risk Functional risk Personal risk Social risk Time risk	Services providing value-for-money Quality of service Hurt passenger in-flight Reputation damage Checking-in; schedule delays; wasting time
Fuchs and Reichel [40]	An exploratory inquiry into destination risk perceptions and risk reduction strategies of first time vs. repeat visitors to a highly volatile destination	Artificial risk Financial risk Service quality risk Psychosocial risk Natural disaster and accident risk Food safety issues and weather	Crime; terrorist attacks; political unrest Personal economic consequences Strikes; unsatisfactory facilities; unfriendly shopkeepers Trip impact on self-image; impression of others Possibility of occurrence Food security; possibility of adverse weather
Cetinsoz and Ege [39]	Impacts of perceived risks on tourists' revisit intentions	Physical risk Satisfaction risk Socio-psychological risk Time risk Performance risk	Natural disaster; experience violent riots; traffic accidents; loss of baggage; robbery; infectious disease; unfavorable weather conditions; sexual harassment; cultural conflicts; negative attitudes of locals Urban pollution; unsafe nightlife; poor hygiene and environmental conditions; uncomforting food safety; overvalued currency; unexpected expenses Worrying about security during vacation; insufficient urban transportation; unfulfilled expectations Wasting vacation time; wasting time in general; feeling disappointed after vacation Language problems; experiencing faults in tour organization
Chew and Jahari [38]	Destination image as a mediator between perceived risks and revisit intention: A case of post-disaster Japan	Financial risk Physical risk Socio-psychological risk	Facilities will not be a good value for money; worry that the trip will be financially burdening Natural disasters; food safety Change impression from friends

Table 1. Cont.

Authors	Article Title	Risk Categories	Risk Dimensions
Reisinger and Mavondo [24]	Travel anxiety and intentions to travel internationally: Implications of travel risk perception	Terrorism risk Health and Financial risk Socio-cultural risk	Terrorist attacks Health; physical; financial; functional Time; satisfaction; psychological; social
An et al. [35]	Risk factors at the travel destination: Their impact on air travel satisfaction and repurchase intention	Natural disaster risk Physical risk Political risk Performance risk	Probability of occurring natural disasters Possibility of being physically harmed from disease, accident, terrorism, etc. Perceived degree of instability of the destination political environment Perceived degree of the difference between travel cost and value of opportunity cost
Rittichainuwat and Chakraborty [30]	Perceived travel risks regarding terrorism and disease: The case of Thailand	Terrorism Increase in travel cost Lack of novelty Disease Travel inconvenience Deterioration of tourist attractions	Bali bomb; war in Iraq; Sept 11, 2001; political turmoil in southern Thailand Increase in hotel room rate; increase in tour package; increase in air fare Lack of: new travel experience; new attractions; and boredom of traveling to the same place SARS; Birdflu; Anthrax Polluted and crowded travel attractions; hostile locals; cheating when shopping; dissatisfaction with the previous trip Language barriers; long travel time; traffic jams
Sonmez and Graefe [16]	Determining future travel behavior from past travel experience and perceptions of risk and safety	Equipment/functional risk Financial risk Health risk Physical risk Political instability risk Psychological risk Satisfaction risk Social risk Terrorism risk Time risk	Possibility of mechanical; equipment; organizational problems occurring during travel or at the destination (transportation, accommodations, attractions) Not providing value for money spent Becoming sick while traveling or at the destination Physical danger or injury detrimental to health Becoming involved in the political turmoil of the country visited Disappointment with travel experience Dissatisfaction with travel experience Disapproval of vacation choices or activities by friends/family/associates Being involved in a terrorist attack Travel experience taking too much time or will waste time
Casidy and Wymer [37]	A risk worth taking: Perceived risk as moderator of satisfaction, loyalty, and willingness-to-pay premium price	Financial risk Performance risk Social risk Psychological risk	Lose money due to canceling trip; long-term costs; loss of convenience from wasting time booking and effort booking Hot hotel brands perform; chance of something being wrong with the service; not delivering as promised Friends not thinking well of the individual; causing one to look foolish by people whose opinions they value Tension; unwanted anxiety; worry

Table 1. Cont.

The literature presents varying conceptualizations and categories of the risk perception construct. Moutinho [23], as cited in Hasan et al. [26], found five factors associated with tourism risk perceptions. Roehl and Fesenmaier [17] expanded these to include six elements: financial, time, equipment, satisfaction, social, and psychological. Tsaur et al. [27] divided risk factors into either physical risk (the possibility of an individual's health being in threat, injury, and sickness) or equipment risk (dangers associated with equipment malfunctions). Sonmez and Graefe [16] identified risk factors that would likely result in destination

avoidance, including health, political instability, and terrorism. Fuchs and Reichel [40] define crime, terrorism, congestion, and political unrest as human-induced risks, whereas other researchers define them individually. Li et al. [4] define personal and health risks separately, whereas Çetinsöz and Ege [39] describe them together under "physical risk". Rittichainuwat and Chakraborty [30] include other risk types such as lack of novelty, deterioration of attractions, and travel inconvenience, which are not common in other studies. These differences in the definitions and conceptualizations suggest that there is not a set of agreed-upon risk factors in the tourism industry but that they often converge and integrate to refer to similar things.

Furthermore, studies have also recently added safety for consideration, including social, natural, and human-induced environments and their associated risks and the security situations regarding food, transportation, housing, entertainment, and shopping at destinations [25]. The degree of intensity of the risks is dependent on the nature of tourism services and products under consumption and the travelers' characteristics—as some travelers are inclined to avoid risky situations while others are unaffected by them [31]. Some tourists are novelty-seekers, meaning they enjoy visiting new places and having new experiences, even if they might be risky [30].

Most of these studies have identified and utilized risk typologies from other disciplines instead of identifying more appropriate travel-related and period-related risk categorizations. These researchers used prior research and logic to develop the risk categories before utilizing them to test their study objectives instead of developing empirically based travel risk categories. This typology and classification in the tourism literature, based on risks in general and not risks relevant to traveling and the context in which the traveling occurs, may be overly broad and therefore prevents appropriate managerial responses. It is particularly relevant in a time following a global pandemic. The need for more market-driven understandings of the complex concept of travel risk perception can be precious to the tourism field, thus identifying the literature gap. It is necessary to develop a management-actionable travel risk typology retrieved directly from travelers, such as Simpson and Sigauw [14], who conducted a study with over 2000 respondents about their perceived risks when traveling. They then developed a data-driven typology of 10 risks specific to leisure travel from the traveler's perspective, including subcategories of the six broad classifications of Conchar et al. [15], allowing tourism administrators to identify opportunities for managerial response.

Furthermore, Dolnicar [18] recognized the need for market-driven tourism perceived risk categories and typologies in the study by asking respondents what aspects of the decision process of planning their next holiday they perceive as risks and what their concerns are. The study highlighted the need for market-driven research to identify the specific travel-related risks that impact tourists' decision-making. The current paper also has its foundation in this regard as perceived risks particular to the traveler's perspective are studied. It ensures a more accurate typology gained from travelers' points of view instead of imposing prior general categories on their perceptions.

2.2. Health Crises and Perceived Risk

Concerning the global tourism industry is the residual effects of the COVID-19 pandemic on travel and tourism in the form of perceived risks associated with traveling postpandemic. Posthealth crises and touristic behavior are relatively under-researched, according to Matiza [20]. There is a lack of empirical evidence that can model the behaviors of tourists after destructive events, such as the COVID-19 pandemic. However, prior research has suggested that travelers' concerns about risks to their health or being infected by disease have influenced their behavior and choice of a tourist destination [19,48]. Therefore, COVID-19 is seen as a disruptive factor that impacts how travelers perceive the safety of tourism destinations. Recent studies have begun to look at perceived travel risks and their dimensions potentially relevant to the travel consumer following the pandemic. Table 2 presents a few of these studies and their categorizations of the perceived travel risks.

Authors	Article Title	Risk Categories	Risk Dimensions
Zhan et al. [49]	A risk perception scale for travel to a crisis epicentre: Visiting Wuhan after COVID-19	Financial risk Health risk Social risk Psychological risk	Afraid costs are higher than before; unexpected expenses; not getting good value for money Accommodation facilities not sanitary; diet unhealthy; worried about getting sick during travel; receiving timely treatment for illness or other physical harm People who care about me will be anxious; people who care about me think I am irrational afraid it will cause conflicts between couples/family members Tourist facilities will not be good enough
Lee et al. [50]	A study on tourists' perceived risks from COVID-19 using Q-methodology	Worrying about health Worrying about potential problems Worrying about tourism itself Worrying about issues	Own risk awareness of COVID-19 infection higl Concerned about infection; discrimination at the destination; poor-quality medical systems Concerned by unexpected situations at tourism destinations and poor quality of tourism service More concerned about the situation in Korea than infection
Matiza [20]	Post-COVID-19 crisis travel behaviour: Towards mitigating the effects of perceived risk	Health risk Social risk Psychological risk	Potential hazards to the health and well-being of the tourist; perceived susceptibility and severity How the choice to undertake travel and tourism would affect the tourists' social reference group Possibility that travel and tourism experience will not reflect favorably on the tourist concerning the image of self and personality
Li et al. [51]	Seeing the invisible hand: Underlying effects of COVID-19 on tourists' behavioural patterns	Performance risk Health risk Social risk Psychological risk Image risk Time risk	Not receiving anticipated vacation-related benefits due to the touristic product or service not performing well People meeting strangers may perceive a higher possibility of COVID-19 infection; further destinations may also increase this perceived rist Possibility that one's friends/family express a negative attitude towards tourism activities during the pandemic; feeling alienated upon returning home Pandemic-related anxiety The media affecting risk perceptions by compromising the destination image and tourism market of certain regions Some services not available at the scheduled time due to travel policies during the pandemic quarantine-related measures

Table 2. Recent studies on tourist risk perception dimensions following the COVID-19 pandemic.

One of the most critical factors related to COVID-19 holiday planning and decisionmaking is the increased travel anxiety due to the pandemic risk. Travel anxiety increases when travel risks are present, and in high-risk situations, tourists tend to adjust their behaviors and vacation plans [17]. In the face of the perception of external danger, the traveler adopts new consumer practices. In particular, infectious diseases directly impact people's travel behaviors and decisions [10]. This aspect can be seen in previous cases of contagious diseases and their impact on tourism. In 2004, during the outbreak of the SARS virus, the fear of travel was evident as there was a sharp decline in tourist arrivals (by 65%) to South and South East Asia [52]. The 2009 swine flu outbreak decreased hotel occupancy in Cancun and Mexico by up to 55% [53]. Novelli et al. [1] noted how the Ebola outbreak in West Africa in 2014 had negative impacts on tourism in Africa in generalbefore the outbreak, Africa was experiencing average increases in tourist arrivals of 5% in 2012 and 2013. However, this number decreased by 2% in 2014 and a further 5% in 2015. The magnitude of the COVID-19 outbreak is sure to cause significant changes in tourist behavior shortly.

The scale of the impact of the COVID-19 pandemic has yet to be fully experienced. However, in the meantime, it is essential to begin designing a practical recovery plan, which will need to involve mitigating the perceived risks and their influence on travel behavior. It involves a multifaceted challenge in terms of both tourism demand (perceived risks) and supply (financial deficits, job losses, liquidation, and human capital depletion) [20]. Therefore, it will require multistakeholder concerted efforts to identify and manage objective and subjective perceived risk factors for tourism suppliers to actively assist the travel consumer by providing offerings that achieve a suitable threshold to alleviate cognitive dissonance.

It is appropriate to assume the existence of significant variations among the factors that define risk perception for different people. It is crucial to consider multiple risk dimensions involved in travel decision-making to characterize the risk perceptions of South African travelers, particularly in times of a pandemic where risk perceptions may be transforming the idea of tourist risk previously discovered in prior studies. This assessment can provide an evidence-based perspective on risk perceptions, potentially contributing to a better understanding of the changing tourism market. Therefore, efforts towards developing sound models that combine multiple determinants of travel risk perceptions, engaging numerous stakeholders—based on sound methods—to enhance the potential of monitoring risk perceptions, and foreseeing the impact of these perceptions on the tourism industry are helpful. The need to develop a management-actionable travel risk typology from the traveler's standpoint is essential now more than ever. Therefore, this work contributes to the literature by developing a risk typology specific to international travel following the COVID-19 pandemic, derived directly from South African travelers.

3. Methodology

3.1. The Delphi Technique and MCDA

The research goal requires a methodological approach that firstly collects and interprets information about risk indicators on the one hand and secondly ranks the indicators based on their relevance on the other hand. Therefore, this study adopts a Multicriteria Decision Analysis (MCDA) methodology with a MACBETH approach, operationalized through a Delphi Technique survey, which is used to address the research question fully. Its objectives are to create a tool with the capacity to synthesize evidence that can later be used for policies and actions to address identified risk perceptions for tourists, particularly after the COVID-19 pandemic. A combination of these methods has previously been shown to solve research designs that involve decision-making under situations of high complexity and uncertainty [54–59].

Vieira et al. [59] propose a new Collaborative Value Modelling framework in which there is a combination of Delphi and multicriteria decision conferencing to build widely informed evaluation models. They argue that in situations involving multiple stakeholders' perspectives, there is a need for an appropriate methodology that achieves two objectives. Firstly, the technical aim is to create a sound model of values that combines multiple perspectives about the problem and the social objective of making a collective agreement around the model under construction. Therefore, an integrated socio-technical setting that enhances multicriteria decision analysis with a web-Delphi participatory process is appropriate and valuable. This framework will support the operation of the acquisition of judgmental knowledge within each of the multicriteria process stages, from identifying and weighting criteria to building functions. This paper uses this process described by Vieira et al.as it obtains perceived risk evaluation criteria from a sample of South African travelers through the participatory process of a web-Delphi. Although not in a decision-conferencing procedure as Vieira et al. describe, we obtain weighting and value functions for the criteria from the panelists, once again, through the Delphi, then inputted into the M-MACBETH decision support system. It helps to collect and integrate constructed shared judgmental knowledge in a context where travel risk perception comprises different elements and criteria, particularly when international travel changes due to the COVID-19 pandemic.

The Delphi technique is described by Hasson et al. [60], pp. 1009–1010, as a "group facilitation technique that seeks to obtain consensus on the opinions of 'experts' through a series of structured questionnaires (commonly referred to as rounds)". The questionnaires are anonymously completed by the "experts" (often referred to as the panelists, participants, or respondents). The responses from each questionnaire are fed back to the participants in summarized form as part of the process. It is a scientific method of organizing and managing group-structured communication processes, aiming to generate insights into current or future challenges, particularly in situations with limited availability of information [61]. Beiderbeck et al. [62] note that the results obtained from Delphi surveys can act as the final ones, but they are becoming increasingly linked to mixed methodologies and aiding further research.

The Delphi technique has been previously used in the tourism literature. Cunliffe [63] utilizes the Delphi technique to undertake long-term forecasts for the tourism industry regarding natural and human risks. Von Berger and Lohmann [64] use the Delphi technique to identify the most prominent challenges to global tourism and understand their nature, drivers, and effects. Huang et al. [65] apply that technique to explore the external environment forces of adopting a travel blog marketing channel from the perspective of travel agencies. Kaynak et al. [66] employ the Delphi survey to predict future tourism potential. The Delphi technique is also well known for its application in the risk management field. For instance, the European Centre for Disease Prevention and Control [67] notes that Delphi studies have been widely used to achieve consensus among experts and suggests that Delphi discussions are most effective at various risk-ranking processes.

In tourism, MCDA has been used to develop evaluation indexes for tourist destination competitiveness [68–70]. The objective of MCDA is the study of decision problems in which one must account for several points of view. When making a decision, one generally considers several more or less conflictive criteria. Conflicts may exist around several criteria, and the decision-maker has to consider the pros and cons of each one to reach the final optimal decision. This is the foundation of a multicriteria decision problem [71]. MCDA is a well-researched framework that can simultaneously assess multiple criteria to perform priority settings of different interventions or policies that address certain circumstances [57].

Bana e Costa et al. [72] note that distinguishing between multicriteria methodologies and traditional assessment methodologies incorporates experts' subjective values into the assessment models. The model allows the researcher to simultaneously analyze variables of a different nature (qualitative and quantitative). This feature helps identify solutions that can support decision-makers in finding the best solutions to address the problems at hand. As such, this research paper combines the Delphi technique with the MACBETH approach to analyze and identify subjective travel risk perceptions and the elements therein to help find solutions that are more transparent and in line with reality. Figure 1 illustrates the methodological procedures followed in this research paper.

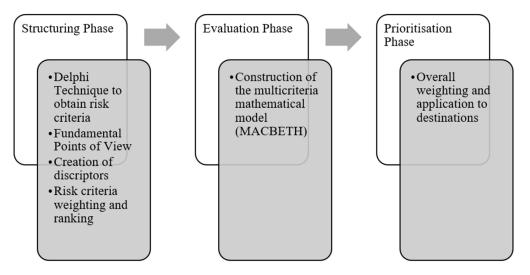


Figure 1. The methodological process.

3.2. The Structuring Phase: The Delphi Technique

A four-round Delphi consultation was used to gather information about risk factors associated with international travel in the current pandemic context. This method was employed to understand the perceived risks held by a sample of South African travelers. First, risk factors in international travel were gathered via an extensive literature review to identify the first set of predefined risk categories. Different combinations of the terms "perceived risk", "tourism risk", "tourism safety", "pandemics", and "travel risk perception" were used in this query. The list of results was evaluated to avoid overlap in criteria. Following this was a preliminary process involving the use of Google Forms to gain an initial list of perceived travel risks. In this phase, 107 South Africans who had traveled internationally in the past 10 years were asked to indicate which concerns are relevant to their perceptions of travel risk when traveling internationally in the current pandemic with the use of fixed-response alternative questions. Furthermore, they were encouraged to contribute any additional concerns that were not available as options. The objective of this initial survey was to narrow down the possible perceived risks, along with identifying original ones, into categories and to gain preliminary insight into what the South African tourist's perceived risk typology might look like. The data collected in this phase were subjected to content analysis—these data informed the Delphi processes by providing risk dimensions and factors relevant to the South African traveler population.

Subsequently, the synthesized risk categories and themes within them were presented on a five-point Likert scale to an "expert" panel in the first round of the Delphi survey. This expert panel included 32 participants from the preliminary process who provided their email addresses, expressing willingness to partake in the Delphi survey. Eligibility to participate in this process required participants to have traveled internationally within the previous five years (considering the pandemic and related travel restrictions have only recently calmed down after two years, this stipulation does not leave much time). This stipulation was put in place because participants had to have prior recent experience and knowledge regarding international travel to ensure that their risk perceptions were relevant in terms of the context of the study (the COVID-19 pandemic). Otherwise, panelists who have never experienced international travel or have experienced it a long time ago may be more so anxious-prone to international travel in general, regardless of the pandemic situation.

The panel members were asked to indicate, on a five-point Likert-type scale, the expected probability that such a risk would be relevant to their overall risk evaluation from Very Unlikely (1) to Very Likely (5). Participants had the option to provide comments to justify their responses further. Furthermore, it was also decided that the Delphi survey would include a qualitative free-text box where participants would be encouraged to list

any other risk factors they would be concerned with when evaluating international travel risks. The comments in these qualitative text boxes were reviewed and included in the second round.

The research team also agreed upon additional questions based on what previous tourist risk research in prior studies found most influences risk perception. It was decided that the demographic variables to be included would be gender, age, educational attainment, frequency of international travel, type of accommodation typically booked, the continent most often traveled to, and reason for the trip (business or leisure). Such information obliges us to learn more about the panelists' predispositions [62]. It was decided that only one risk category per webpage would be used to avoid the necessity to scroll online, preventing panelists from overlooking free-text fields and allowing them to get used to a consistent format [62]. The Delphi survey was then subjected to a pretest to ensure clear comprehensibility and high reliability [73]. Following this, some wording and layouts were adjusted, and the length of the survey was tested to avoid survey fatigue and elevated drop-out rates. The software used for this research was that of "Welphi", which can be found at https://www.welphi.com/en/Home.html (accessed on 21 May 2023). Welphi uses a web-based environment that allows geographically dispersed participants to engage in the Delphi process whenever suits them. Welphi automatically computes statistical data and panelist comments, making them available to process by the administrator and the participants. Invitation and reminder emails are available directly from the platform. The Welphi platform was used for a total of two months.

Hasson et al. [60] note that the number of rounds is dependent on the time available, the nature of the Delphi, and consideration levels of sample fatigue. Recent evidence appears that either two or three rounds are preferred in Delphi studies. Furthermore, consideration must also be given to the level of consensus to be achieved. Boulkedid et al. [74] note that there is no consensual definition of "consensus" within the Delphi literature and that this is one of the most sensitive methodological issues with the method. The investigator must decide how agreement among participants will be measured and what cut-off will be used to define a consensus. Freitas et al. [75], in their study on the selection of public health indicators, implemented "group agreement rules", which could be used to determine either for approval or rejection of a given set of public health indicators (in terms of their contribution to public health) by applying different rules for dealing with differences in opinion. With the use of established decision rules (i.e., >50% "strongly agree" responses while at the same time <33.3% of "strongly disagree" and "disagree" being approved by the "absolute majority"), Freitas et al. approved or rejected indicators for selection, thus obtaining a list of public health indicators that their panel of experts deemed essential for overall public health. On the other hand, Shi et al. [21] conducted a study that utilized the Delphi Technique to carry out a risk assessment of residential aged care facilities in China. They aimed to identify the risk factors associated with adverse events in nursing homes. They achieved this by approaching residential senior care facilities managers and asking them to rate on a Likert scale how likely the identified risk factors were to cause adverse events. Shi et al. used the filter criteria set at a mean score of <4 or a coefficient of variation of >20%. It can therefore be seen that many differing consensus/agreement criteria and cut-offs exist in the literature.

In this research paper, agreement and termination were established with the following criteria: mean > 4; while at the same time, in less than a third of Very Unlikely and Unlikely responses, the risk statement was accepted. Risk statement rejection occurred when more than half of Very Unlikely and Unlikely responses occurred. Since this research aims to develop a weighted typology of the perceived risks of international travel for South African travelers, which includes the most relevant and vital risk factors as defined by the panel, the combined methods used by Freitas et al. [75] and Shi et al. [21] seemed appropriate. This is because the respondents were required to state how likely the listed risk statements are to be a concern for them before deciding to travel internationally; therefore, attention to the opposite ends of the Likert-type scale may be appropriate. Where consensus is reached

on "Somewhat likely"—these risk statements insinuate a certain extent of the concern. However, they are not included in the perceived risk typology since they do not hold group agreement/consensus as highly likely to be a concern.

The responses from the first round were collected and used to create the second round. Therefore, the second-round questionnaire includes the same statements (those that did not meet the criteria for acceptance or rejection), the individual's ratings and the percentage values of the responses from the rest of the panel, and any additional comments provided. In this way, the panelists can make decisions based on information provided by their peers. Figure 2 is a screenshot of the Welphi platform and how the respondents received their second questionnaire.

					VIEW PREVIO	DUS ROUND CO	MMENTS
	Details	Very Unlikely	Unlikely	Somewhat Likely	Likely	Very Likely	Comment
nexpected expenses may arise	0	0 0%	○ 20%	0 15%	0 25%	• 40%	Ģ
osts associated with international travel are higher than before the pandemic	0	0 0%	0 0%	0 10%	0 50%	O 40%	Ģ
will need to spend more on insurance	0	0 096	0 15%	O 20%	0 20%	0 45%	Ģ
will have to spend money on quarantining	0	0 0%	0 5%	0 15%	0 35%	• 45%	Ģ

Figure 2. Screenshot of the Welphi platform.

Data analysis for the Delphi survey included statistical methods and content analysis. We used inferential and descriptive statistics to ascertain levels of collective opinion. Measures of central tendencies (means, medians, and mode) and levels of dispersion (standard deviation and interquartile ranges) are used to provide information regarding collective opinion, assess risk statements, and identify which met the criteria for approval or rejection. Beiderbeck et al. [62] highly recommend content analysis when analyzing comments supplied by respondents, as insights from the participants' comments are valuable input for the analyses and discussion of research. Content analysis was used to establish an initial set of risk factors in the form of risk statements and ultimately transform the risk statements into a perceived risk typology representing the perceived risks of South African travelers. IBM SPSS Version 28 was used for all quantitative analyses. Descriptive statistics were used to describe each risk statement, including mean, median, mode, and standard deviation.

The third round involved evaluating all the information provided by panel members, previously revised in the second round. Panel members were asked to reassess each risk statement just as in previous rounds. However, they were also requested to rate the importance degree of each risk statement regarding their contribution to the overall perceived travel risk. The identified risk factors that constitute South Africa's overall perceived travel risks were converted into a value tree structure of criteria, using content analysis and completing a methodological step necessary for MCDA [76]. A few members of the Delphi panel were then asked to collaborate in the identification and construction of ordinal scales (descriptors) for each risk criterion (also known as a Fundamental Point of View (FPV)). This procedure was necessary for determining the possible levels of impact of potential options on the criteria. In other words, this process operationalized the risk criteria and allowed them to be measurable.

3.3. The Evaluation Phase

The second stage—the evaluation stage—involves the construction of the multicriteria mathematical model through the adoption of the procedures involved in the MACBETH method [77]. The MACBETH method aggregates performance values in the different risk

criteria using an additive value function model [76]. It does so by converting ordinal scales into cardinal scales based on an absolute judgment about the difference in attractiveness between two alternative options. This second stage required the panelists to weigh the FPVs, using MACBETH (measuring attractiveness by a categorically based evaluation technique), which is "an interactive approach that uses semantic judgments about the differences in the attractiveness of several stimuli to help a decision-maker quantify the relative attractiveness of each" [78]. It has been used increasingly in complex decision problems so that one needs to calculate the trade-offs (i.e., replacement weights) between evaluation criteria. Integrating the Delphi technique and the MACBETH MCDA technique allows combining qualitative and quantitative factors, thereby creating a more informed and grounded decision model.

In typical applications of MACBETH, judgment elicitation is carried out using the M-MACBETH DSS (decision support system). Each panelist was asked to give a qualitative judgment of the degree of importance of each risk criterion to their overall travel risk evaluation. Whenever the contribution of the risk criterion was not null, they were required to judge its strength of importance using one of the MACBETH qualitative categories ("very weak", "weak", "moderate", "strong", "very strong", or "extreme"). Such an indication corresponds to a judgment of the difference in attractiveness between the risk criteria and doing nothing to address their risk perceptions (i.e., comparison of attractiveness between the risk criteria and the status quo) [79]. These responses were used to rank the criteria according to the order of importance of contributing to the overall perceived travel risk.

Once this process was completed, the set of all group judgments was inputted into M-MACBETH, which supports the application of the MACBETH approach. A score of 100 was assigned to those risk criteria impact levels that indicated a lower level of perceived risk. A score of 0 was given to those risk criteria impact levels that showed a high presence of perceived risk. M-MACBETH then generated quantitative value scores for the risk criteria that reconcile all judgments (through a linear programming model). The contribution of each risk criterion was then explored to evaluate their performance in terms of overall travel risk perception. However, after this process was completed, it resulted in a tie between two sets of risk criteria, thus resulting in the fourth round of Delphi to discover which were evaluated as a more meaningful contribution to overall perceived travel risk.

The next step of this multimethodology would be to construct the decision model. The nodes correspond with the risk criteria, and data must be obtained to fill each indicator's performance table. It indicates the beginning of the prioritization phase.

3.4. The Prioritization Phase

Once the risk evaluation model was built through the use of M-MACBETH DSS, it was able to be used to assess different destination performances in terms of perceived travel risks for this sample of South African travelers. The Delphi technique allowed for the comprehensive identification of risk criteria, while the MACBETH approach allowed weights to be attributed to these criteria easily and naturally (i.e., through semantic judgments).

To test the evaluation system created, it was necessary to obtain information on tourist destinations (i.e., Portugal, the USA, Germany, India, and the UK). We researched to determine the performance of each of these destinations on the criteria included in the model. The information was collected, and each destination was assigned an impact level according to its performance on each criterion.

4. Case Study

4.1. South Africa

South Africa is a third-world country located at the bottom of Africa, with a population of 59.31 million people. Being rather developed compared to its African counterparts, it is also a country that receives a high number of international visitors and is known for its contribution to the global tourism market [46]. South Africa's currency is notoriously lower than most tourism hotspot currencies, for example, the South African rand to the Euro currently sits at ZAR16.73 to 1 Euro. As South Africa is situated so far South, international

travel to tourism hotspots (i.e., to Europe, America, or Asia) involves substantial distances to be traveled and can be expensive. South Africa closed its borders to international travel in response to the outbreak of COVID-19 on 15 March 2020, and the country has experienced five waves following the initial outbreak (until May 2022). Due to the country being undeveloped and having limited economic resources, the progression and impact of the pandemic have hit the country and its people particularly hard [6]. The spread of the virus was difficult to control, and cases soared while hospitals and healthcare workers struggled to keep up [80]. When writing this paper, South Africa has experienced over 100,000 deaths, nearly 4 million infections, and over 35 million vaccines administered [80].

4.2. Participants' General Characteristics

From the 32 experts selected for participation in this web-based Delphi survey, 20 questionnaires were collected after the first round. Moreover, 70% of participants were female, 25% were male, and 5% stated "other" as their gender category. The youngest participant fell in the 18- to 24-year age bracket, and the oldest participants were above 60. Most of the participants (65%) had attained at least a Diploma/Bachelor's degree educationally.

Table 3 displays participants' general characteristics. About 55% of participants stated that they usually traveled once every few years, 35% usually traveled once a year, and 10% traditionally traveled twice a year or more than twice a year (before the pandemic). The most common reason for travel among the participants was Leisure travel (85%), and the most commonly stated continent typically traveled to was Europe (75%). AirBnBs, BnBs, and Rented apartments were the typical accommodation booked (35%), followed by hotels (25%), and staying with friends and family (25%).

Variables	n	Percentage (%)
Gender		
Female	14	70
Male	5	25
Other	1	5
Age (years)		
18-24	1	5
25–30	5	25
31–45	3	15
46-60	9	45
60+	2	10
Educational attainment		
No school	0	0
Matric	3	15
Diploma/Bachelor's degree	13	65
Postgraduate	4	20
PhD	0	0
Travel frequency		
Once every few years	11	55
Once a year	7	35
Twice a year	1	5
More than twice a year	1	5
Typical accommodation		
Hotel	5	25
Backpackers/hostel	3	15
AirBnB, BnB, Rented	7	35
Stay with friends/family	5	25

Table 3. Participant-related characteristics (*n* = 20).

Variables	п	Percentage (%)
Continent most traveled		
Africa	4	20
Europe	15	75
North America	0	0
South America	0	0
Asia	1	5
Australia	0	0
Antarctica	0	0
Reasons for most travel		
Business	3	15
Leisure	17	85

Table 3. Cont.

4.3. Positive Coefficients

The positive coefficient is an essential basis of expert consultation and suggests the enthusiasm and cooperation of panelists in the research [21]. It refers to the recovery rate of the web-based questionnaire, which can be calculated as the ratio of experts participating in the survey to the total number of experts. A response rate of 70% or above indicates high positivity among experts [21]. The recovery rate for the four rounds is given in Table 4. Although the first round did not attain a response rate of 70% or above, the subsequent response rates indicate improved positive coefficients, suggesting that some participants that initially expressed willingness to partake in the Delphi decided not to when the survey was eventually sent out. However, those who did respond in the first round were invested in completing the process.

Table 4. Four rounds of panelists' positive coefficients.

Round	Questionnaires Issued	Questionnaires Retrieved	Return Ratio (%)	Number of Effective Questionnaires	Effective Return Ratio (%)
First	32	20	62.5	20	62.5
Second	20	17	85	17	85
Third	17	16	94.1	16	94.1
Fourth	16	14	87.5	14	87.5

4.4. Rounds

4.4.1. Round 1

Round 1 resulted in accepting and rejecting certain risk statements per predefined criteria and evaluating free-text boxes to identify new risk statements (content analysis). Those that were either accepted or rejected were removed from evaluation in the second round. Those that did not reach a consensus were carried over to the next round for re-evaluation. Table 5 notes the accepted risk statements from round 1.

Risk Statement	Mean	Standard Deviation	Very Unlikely (%)	Unlikely (%)
Costs associated with international travel are higher than before the pandemic (fin)	4.30	1.182	0	0
I will have to spend money on quarantining (fin)	4.20	0.894	0	5
Exchange rates are unfavorable for travel (fin)	4.50	1.021	0	5
If I cannot travel it may be hard to obtain a refund for flights and bookings (fin)	4.50	0.961	0	10
Destination activities will be limited during this time (perf)	4.25	0.933	0	0
Flight cancellations may occur during this time (perf)	4.40	0.754	0	0
It is stressful to keep up with the different regulations and requirements in different countries (psy)	4.15	1.040	0	10
Wearing a mask all the time makes the experience uncomfortable (psy)	4.30	0.923	0	5
Time may be wasted quarantining (TiCo)	4.35	0.875	0	0
Traveling during this time requires much anticipation and planning for changing dynamics (TiCo)	4.45	0.826	0	5
I will have to spend time locating a COVID-19 test in the host country to return home (TiCo)	4.35	0.875	0	5
Understanding regulations and expectations is time consuming (TiCo)	4.30	1.081	0	10
Planning for travel during this time is particularly demanding (TiCo)	4.35	0.875	0	5
Traveling during this time will require researching medical/travel insurance and their COVID-19 policies (TiCo)	4.60	0.754	0	0
Changing levels of lockdown at home or at the destination may result in being stranded (TiCo)	4.05	1.191	5	5

Table 5. Approved risk statements by predefined criteria in round 1 (n = 20).

4.4.2. Round 2

The second round produced an improved response rate (85%). The second round contained those statements that did not reach an agreement/consensus, along with the statements identified in the qualitative free-text boxes in round 1. Table 6 presents the risk statements accepted in round 2.

Table 6. Risk statements accepted by predefined criteria in round 2.

Risk Statement	Mean	Standard Deviation	Very Unlikely (%)	Unlikely (%)
There will be additional costs involved in meeting COVID-19 regulations (e.g., PCR tests) (fin)	4.24	0.970	0	0

The second round of the Delphi survey resulted in one more risk statement accepted as per the selection criteria. This was from the financial risk category and a comment gained through the qualitative free-text boxes from round 1. The statement "*There will be additional costs involved in meeting COVID-19 regulations (e.g., PCR tests)*" had a mean of 4.24, suggesting that it was highly likely to be a concern for the sample of South African travelers before deciding to take an international trip in the current pandemic situation. Rebell [81] notes that traveling postpandemic involves more costs than prepandemic, such as multiple

COVID-19 test costs, and suggests that tourists pay more attention to the hidden fees in international travel at this time.

4.4.3. Round 3

After the second round, once the risk statements rated by panelists as significant, per predefined criteria, were identified, content analysis was used to identify categories across the accepted risk statements and develop the typology. Many iterations occurred until a final category scheme was developed, which suited the data well and was inclusive and exclusive to all comments. The aim was not to force responses into the traditionally perceived risk frameworks but to revise categories and create the most suitable typology for the sample and data. Figure 3 depicts the perceived risk typology after content analysis of the accepted risk statements occurred.

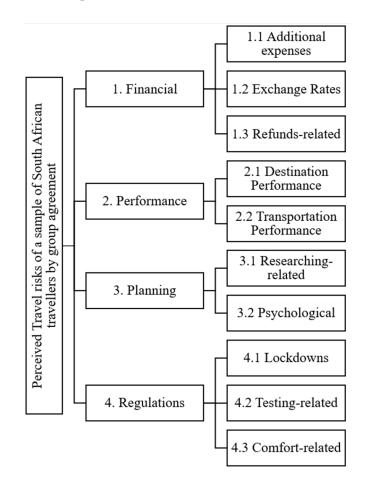


Figure 3. Perceived travel risk typology of a sample of South African travelers in the current pandemic situation. Note: Numbers (1–4) define the risk dimensions, and numbers (1.1–4.3) represent the evaluation criteria.

Figure 3 shows the perceived travel risks pertinent to this sample of international travelers. The identified risks were divided into four different dimensions, some of which coincide with the findings in prior studies of travel risk perception. Risk criteria were divided into these four dimensions by way of content analysis.

The "financial" risk dimension comprises risk criteria, such as additional expenses, exchange rates, and refunds. The content analysis discovered that this sample of South African travelers is particularly concerned about any financial repercussions in travel decisions due to the pandemic. "Additional expenses" refer to PCR testing, quarantine costs, and other elevated costs associated with traveling in the current times. Rittichainuwat and Chakraborty [30] also recognize "additional expenses" as a risk factor; however, they

refer to it as an "increase in travel cost" (p. 415). Even though the South African Rand (currency) has never been favorable for most popular tourist destinations, "exchange rates" were another risk criterion included in the typology. Indeed, the South African economy is at an all-time low following the pandemic, resulting in exchange rates being even more unfavorable than before. Most participants noted this as a considerable risk to consider when planning international travel. Finally, the "refunds-related" risk criterion was also deemed a financial risk, representing the efforts involved in attempting to receive a refund should any cancelations occur due to the virus.

The "performance" risk dimension is a dimension recognized in many prior studies. In the current study, it included "destination" and "transportation" performance and references any limitation of activities as a result of the pandemic at the destination and the occurrence of flight cancelations due to the pandemic, respectively. Both were deemed criteria for inclusion in the final typology. Rittichainuwat and Chakraborty [30] also recognize "deterioration of tourist attractions" as a travel risk, which coincides with the criterion "destination performance". Tsaur et al. [27] also showed "transportation" as the dimension of risk pertinent to tourists' perceived risks. Both of which proved critical in this study too.

"Planning" risk refers to the risks involved before traveling and includes criteria of "researching-related" and "psychological". This risk dimension coincides with prior literature and is similar to previous findings in the "time" risk dimension [36]. The Delphi survey discovered that many participants were concerned with how much research is required to travel in this time period to ensure that all needed information about different regulations in different countries is covered. Furthermore, panelists expressed that planning international travel during this time is particularly stressful, which may deter their travel plans for when things have settled.

Finally, the "regulations" risk dimension refers to risks arising from new policies and regulations implemented due to the pandemic. These include restrictions such as "lockdowns", in which there is always a risk of a lockdown occurring, leaving the traveler stranded. "Testing-related" refers to the need to provide a negative PCR test to travel internationally and whether these testing stations would be easily found at the destination to return home. The "comfort-related" criterion refers to the idea that traveling internationally with a mask on the entire time takes away from the experience and deters this particular group of South African travelers from wanting to travel internationally.

This concludes one of the objectives of this study, as it presents tourism practitioners with a market-based representation of perceived risks in travel in the current pandemic times. It has several implications for the tourism field. First, this study resolves the concerns expressed by Simpson and Siguaw [14] and Dolnicar [18] by identifying the types of travel risks from a traveler's perspective instead of identifying the travel risks a priori to conducting research using other pieces of literature or disciplines' risk dimensions. Traditionally, the perceived risk categories include physical, performance, financial, psychological, and social risks. Although these were used as a framework for this study, what results are travel-specific types of perceived risks directly identified by the traveler. Therefore, this typology is more specific to travel and is vital for a greater understanding and appropriate managerial response to perceived travel risks. The traveler's perceived risk factors should be well defined so that tourism suppliers and marketers can assure potential tourists that their concerns are acknowledged, understood, and addressed through promotional campaigns. In doing so, risks related to barriers in international travel and tourism can be minimized by reducing the level of perceived risk factors [24]. By identifying the types of risks prevalent, tourism officials may be better equipped to respond appropriately.

The panelists were then invited to a third round in which the different risk criteria were weighted. Panelists were asked to indicate, in their opinion, the degree of importance they placed on the various criteria, using the semantic judgment scale from MACBETH in terms of their contributions to their overall travel risk. Each MACBETH scale indicator was assigned a value (i.e., no = 1; very weak = 2; weak = 3; moderate = 4; strong = 5; very

strong = 6; and extreme = 7). Once the values were assigned based on judgments given by panelists, the values were summed—resulting in a relative ranking. Table 7 presents the criteria in order of importance regarding their contribution to international travel risk perceptions, as provided by panelists.

Table 7. Criteria ranked in terms of importance in contributing to overall travel risk perception.

Criteria	Weighting	Normalized Weights
1.1 Additional expenses	83	20.60
1.2 Exchange rates	83	16.80
1.3 Refunds-related	80	12.47
4.2 Testing-related	77	11.35
4.3 Comfort-related	78	10.30
4.1 Lockdowns	75	9.21
3.1 Researching-related	71	7.59
2.1 Destination performance	66	6.23
2.2 Transportation performance	75	4.88
3.2 Psychological	68	0.54

4.4.4. Round 4

As can be seen from the above values in Table 7, additional expenses and exchange rates obtained the same value in weighting, as did lockdowns and transportation performance. For this reason, we consulted the panelists once again for a fourth round. They were asked to indicate which they prioritized between the two in each case. This final Delphi round resulted in additional expenses being considered more important than exchange rates, and lockdowns were rated more important than transportation performance.

4.5. MACBETH

The next part of the evaluation stage of this research began by constructing a value tree on the M-MACBETH DSS. Figure 3 depicts this value tree, describing the multiple criteria involved in the perceived risks of international travel for the sample of South African travelers.

Impact levels were constructed to measure the performance of potential actions in the FPVs. The impact levels were obtained through an informal focus group session with five South African traveler panelists. Table 8 depicts the descriptors' example and indicates their impact levels for the risk criteria "Refunds-related". It is important to note that impact levels are ordered from least to most preferred option (i.e., the most preferred choice would be a situation with no levels of perceived risk) and were created concerning the operationalization of the criteria and the identified risk criteria.

Impact Levels	Description
n5	In the case of cancellation, full refund obtained with low input of effort to obtain the refund
n4	In the case of cancellation, full refund obtained with high input of effort to obtain the refund
n3	In the case of cancellation, partial refund obtained with low input of effort to obtain the refund
n2	In the case of cancellation, partial refund obtained with high input of effort to obtain the refund
n1	In the case of cancellation, no refund obtained with high input of effort to obtain the refund

Table 8. The descriptor "Refunds-related".

Pairwise comparisons were conducted with the focus group to establish the scales of difference between each impact level in the M-MACBETH DSS. Figure 4 shows an example of this in the DSS for the "refunds-related" criterion. As shown in Figure 4, the difference between different impact levels is assessed in terms of their difference in attractiveness for the South African travel consumer. The DSS converts these semantic judgments into numerical values, dividing the impact levels according to a mathematical model. MACBETH allows us to evaluate the options' (impact levels) relative attractiveness indirectly through a value function that converts any option's performance on the criterion into a numerical score [82].

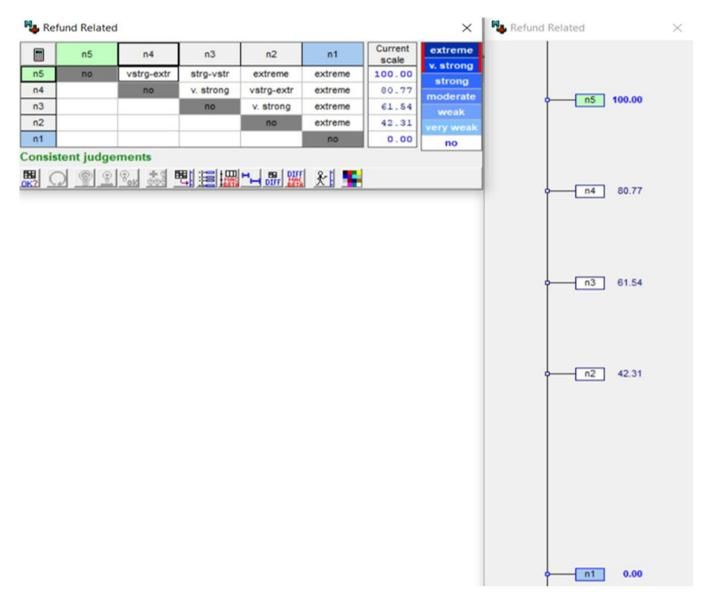


Figure 4. Refund-related impact level scales.

From the information gained in the relative ranking of the criteria, using the M-MACBETH DSS, a weights scale can be built from the weighting matrix of judgments. Figure 5 depicts the overall weighting matrix of judgments between all the criteria.

Neighting (Overall) [AddExpenses] [ExchangeRat] [RefundRelated] [TestingRelated] [ConfrotRelat] [Lockdown] [ResearchRelat] [DestRelated] [TranspRelat] [Psychologic] [all lower] scale [AddExpenses] moderate moderate moderate weak-mod strong strong v. strong extreme positive 20.60 weat positive weak-mod weak-mod weak-mod weak-mod 16.80 [ExchangeRat] strong RefundRelated weak weak weak weak weak-weak weak strong positive 12.47 [TestingRelated] weak weak vweak-weak 11.38 weak weak-mod moderate positive [ConfrotRelat] weak-mod weak weak-mod weak-mod moderate positive 10.30 [Lockdown] weak weak-mod positive 9.21 weak-mod moderate 7.59 [Research weal weak-mod weak positive elat] [DestRelated] weak-mod weak positive 6.23 positive 4.88 [TranspRelat] no weak-mod 0.54 [Psychologic] positive [all lower] 0.00 **Consistent judgements**

Figure 5. Weighting matrix of judgments between criteria.

This then concluded the construction of the MACBETH multicriteria model. The results depict the relative contribution of each criterion toward overall travel risk perceptions when traveling internationally in a pandemic situation. This model can then be used to evaluate destination alternatives, comparing them according to their difference in attractiveness in multiple criteria. In the case of this research paper, that would entail reaching different destinations in terms of the level of perceived risk they contain according to specific criteria that panelists of a Delphi survey stipulated. The conversion of a destination's performance into a score will require that the destination's performance be entered into the model. The following section will test the model by evaluating five destinations: Portugal, the USA, Germany, India, and the UK.

4.6. Testing the Model

The evaluation index developed was subjected to testing by the researcher, who based impact levels on her experience searching for information regarding the risk criteria in the model. Due to this being a hypothetical testing process, consistency and reliability may be affected as many criteria rely on subjective interpretations of the impact levels. All testing was performed under the assumption that the traveler was unvaccinated.

The assigned impact levels of each destination were inputted into the M-MACBETH DSS under the multicriteria mathematical model constructed, as explained above. Figure 6 shows the performance matrix, including each destination's impact levels.

🍋 Table	of performance	25								×
Options	AddExpenses	ExchangeRat	RefundRelated	DestRelated	TranspRelat	ResearchRelat	Psychologic	Lockdown	TestingRelated	ConfrotRelat
Portugal	n2	n1	n2	n3	n2	n4	n3	n3	n4	n2
USA	n2	n1	n4	n3	n2	n3	n2	n2	n4	n3
Germany	n2	n1	n2	n3	n2	n3	n2	n2	n4	n2
India	n2	n2	n2	n3	n2	n1	n1	n2	n4	n1
UK	n3	n1	n2	n3	n2	n4	n3	n2	n4	n3

Figure 6. Performance matrix of Portugal, the USA, Germany, India, and the UK on the multicriteria model. Note: n1–n4 represent the different impact levels (see Table 8).

Following this information input, the M-MACBETH DSS converted these performances into value scores. Figure 7 depicts the overall value scores achieved by each destination, following the multicriteria mathematical model. The destination containing the least perceived risks for this sample and considered "safer" is the United Kingdom because it is the one reaching the highest overall score (71.82). Nonetheless, it falls short in exchange rate, refund-related, and lockdown perceived risks.

🌯 Table of s	cores										×
Options	Overall	AddExpenses	ExchangeRat	RefundRelated	DestRelated	TranspRelat	ResearchRelat	Psychologic	Lockdown	TestingRelated	ConfrotRelat
Portugal	61.96	54.55	0.00	42.31	100.00	100.00	100.00	100.00	100.00	100.00	54.55
USA	64.84	54.55	0.00	80.77	100.00	100.00	71.43	54.55	54.55	100.00	100.00
Germany	55.36	54.55	0.00	42.31	100.00	100.00	71.43	54.55	54.55	100.00	54.55
India	53.19	54.55	54.55	42.31	100.00	100.00	0.00	0.00	54.55	100.00	0.00
UK	71.82	100.00	0.00	42.31	100.00	100.00	100.00	100.00	54.55	100.00	100.00
[all upper]	100.00	100.00	100.00	100.00	100.00	100.00	100.00	100.00	100.00	100.00	100.00
[all lower]	0.00	0.00	0.00	0.00	0.00	0.00	0.00	0.00	0.00	0.00	0.00
Weigh	nts :	0.2060	0.1680	0.1247	0.0623	0.0488	0.0759	0.0054	0.0921	0.1138	0.1030

Figure 7. Overall value scores of destinations Portugal, the USA, Germany, India, and the UK.

In this sense, analyzing the performance profiles of different destinations, for example, allows for the development of improvement actions, assisting tourism managers in understanding new alternatives and solutions that are relevantly focused in the right direction. Being equipped with such models allows for in-depth and mathematically sound perceived risk analysis with the power to create effective and efficient response strategies.

5. Discussion and Concluding Remarks

Many academic and literature studies on tourism are currently directed at the impacts of the pandemic on tourism and tourist behavior [83]. Examples include the assessment of the role of tourist trust, travel constraints, and attitudinal factors on travel decisions [21,84] on traveler preferences for crowded versus noncrowded options [85] as well as the development of a Pandemic Anxiety Travel Scale (PATS) [86] to measure the impact of pandemics on tourists' beliefs. Much like these prior studies, this study joins in acting as a contribution toward navigating the new tourism landscape following the pandemic. Understanding traveler risk perceptions is vital for marketing travel-related products [17]. The results of this study contribute to the acceleration of the tourism industry by minimizing tourists' uncertainty during their purchasing decisions and contributing to appropriate promotion policies addressing tourist concerns or the risks in international travel. To boost international travel following the pandemic, possible risk factors that could arise in international travel should be defined, thus allowing marketers and tourism suppliers to encourage tourists to travel by reducing the number of perceivable risk factors [17].

This study represents a bottom-up hierarchal structure risk index and provides an evidence-based approach to analyzing risk perceptions of tourists within a chained subindex structure. It is headed by risk dimensions—including financial, performance, planning, and regulations risks. Subindices include the risk criteria, which integrate a set of tourist risk perceptions which are individual evaluation axes for appraising tourist risk perceptions regarding travel decision-making and are made operational by one or more indicators. The risk criteria identified through this multimethodological research include additional expenses, exchange rates, refunds-related, destination performance, transportation performance, researching-related, psychological, lockdowns, testing-related, and comfort-related. The risk criteria are weighted by the importance of contribution to overall travel risk. Table 9 depicts the risk index as informed by the research in this paper.

Risk Category	Risk Dimensions/Criteria	Normalized Weights		
	1.1 Additional expenses	20.60		
Financial	1.2 Exchange rates	16.80		
	1.3 Refunds-related	12.47		
Performance	2.1 Destination	6.23		
Performance	2.2 Transportation	4.88		
Dlana	3.1 Researching-related	7.59		
Planning	3.2 Psychological	0.54		
	4.1 Lockdowns	9.21		
Regulations	4.2 Testing-related	11.38		
č	4.3 Comfort-related	10.30		

Table 9. Perceived travel risk evaluation index.

The set of risk criteria used in this evaluation model was informed via a participatory process (web-Delphi) and followed the methodologies of MCDA. In these processes, experts and stakeholders judged the relevance of the criteria identified, from the structuring of the risk evaluation index to the evaluating phases, which included the weighting of criteria and the establishment of value functions. The information generated through such a combination of methodologies allows for a deeper understanding of the risk factors influencing overall travel risk perception. However, it can also guide the evaluation and selection of policies and destinations with a tremendous potential to address these risks, which often hinder travel.

Web-Delphi was a successful format for interacting with a sample of South African travelers to collect their views and insights on two aspects. First, the relevant risk criteria to evaluate and monitor tourist risk perceptions in traveling internationally in a pandemic situation (web-Delphi for refining the selection of risk factors). Second is the importance of particular risk criteria (web-Delphi for weights). It further added value to the tourism industry to improve performance based on the risk indicators (web-Delphi for value functions).

It can be seen from these findings that this sample of South African travelers evaluates additional expenses, exchange rates, and refund-related criteria as the most important when considering their overall travel risk perception. This is an exciting finding as all these criteria fall within the "financial" risk category, indicating that South Africans may be particularly concerned with the uncertainty involved in financially investing in travel during this time. According to Arndt et al. [6], the impact of the pandemic is poor market performance, in which many of the world's financial markets are struggling, which may result in multiyear recessions. The fact that South Africa is currently experiencing an unprecedented economic crisis following the COVID-19 pandemic, where prices, in general, are on the rise, may make South Africans particularly weary of their financial situations. Rittichainuwat and Chakraborty [30] produced similar results in that one of their included risk dimensions was an "increase in travel costs", which represents a risk to tourists in Thailand in the context of disease and terrorism. Efforts should be allocated to addressing these perceived financial risks to encourage South African travelers to travel again, for example, by promoting cost-efficient travel options or being transparent about refund policies.

"Researching-related" risk factors were also considered a substantial risk for this travelers sample. Tourists are high-involvement customers and generally lack enough information to make rational decisions, resulting in the perception of various types of risks and consequently results in searching for information to minimize risk [29]. The need to obtain adequate information before traveling in the pandemic context was rated as a vital risk dimension. Tourism organizations could address this risk through information handling and could even use this as a gap in the market to reignite the travel agency industry. Before the pandemic, the internet was slowly rendering travel agents irrelevant [87]; however, the

increased travel anxiety may be an opportunity for travel agents to provide travelers with a service that caters to researching-related risks.

The results of this study resolve the concerns expressed by some researchers [18] to identify problems and risks in international travel from the traveler's perspective. The involvement of different perspectives from stakeholders (South African travelers) in developing the risk index added diverse points of view that validated the holistic perspective of looking at tourist risk perception, particularly in times of a pandemic. It catalyzes an extended dialog about which policies and procedures produce the highest benefit in addressing risk perceptions in travel decision-making. It also promotes the mitigation of the pandemic adverse effects, so far that it may have contributed to increased and new risk perceptions for the tourist, facilitating successful action. The information generated through such a study allows for a deeper understanding of the risk factors that influence overall tourist decision-making and guide the evaluation and selection of policies with the most significant potential to address these risks, which often act to hinder travel intention and tourism activity [41].

Predominant risk-managing strategies include (a) *accepting risk*—the process of taking the risk, adopted when the potential for loss is minimal or if the probability of occurrence is low; (b) *mitigating risk* by reducing the likelihood that the risk will occur or by reducing the adverse impacts that the risk will have; (c) *avoiding risk* by changing plans to eliminate the situation creating potential risk; (d) *transferring risk* (conventional methods of insurance, or paying a third party to take the risk); and (e) *sharing risk* (portions of the risk are allocated to different parties, differing from risk transfer in that some risks are retained) [88]. Qualitative risk analysis, such as in this paper, allows for identifying the main perceived risk areas, prioritizing these perceived risks, and improving the understanding of the present risks. Tourists and tourism are exposed to all kinds of risks, making it impractical to address them all, thereby making it helpful to have such knowledge of essential risk criteria—so that resources can be allocated appropriately. It can ensure that treatments and plans to address perceived risks are effective and pointed in the right direction [88,89].

This study also contributes to the limited knowledge on health and pandemic-related crises. Health-related crises could increase tourist risk perceptions, resulting in a decrease in tourism demand, thereby significantly affecting the socio-economic propensity of destinations that rely on tourism [1]. Not only does research such as this assist in response to the pandemic in the current time, but it also contributes to a body of knowledge that may be useful should similar situations occur in the future. This study supports the proposition that tourism destinations should be prepared—in which risk assessments are crucial [90]. This study helps develop risk identification that assists in practical response in terms of risk management. Risk identification and disaster preparedness, parts of the disaster management process and crisis management, have a significant connection with sustainable tourism development [90]. In tourism research, travel risk perception from the individual's perspective is a subjective assessment of the likelihood of negative consequences of an event or choice made during the travel planning processes [91]. The collective perception of the travel experience is affected by the presence of, and changes in, perceived tourist risk, so are the behavioral intentions related to tourists' postdisaster travel decision-making [92], making perceived travel risks crucial to be understood.

Managing the negative impacts of crises and disasters can be achieved through crisis management [90]. Santana [93] defines crisis management as "an ongoing integrated and comprehensive effort that organizations effectively put into place in an attempt to first and foremost understand and prevent crisis, and to effectively manage those that occur, taking into account in every step of their planning and training activities, the interests of their stakeholders". Ritchie [90] notes that crisis management must address the immediate challenge by ensuring the safety and security of tourists and the local community and rebuilding the tourism sector. To do this, destinations need to engage in immediate and long-term planning, recognizing how tourists typically react to crises. Risk management also allows the opportunity to identify risks elsewhere that could be exploited to benefit the tourism industry [90]. This

information can then be used to decide on the strategy utilized to address the specific risk to either eliminate it or minimize its adverse effects.

The findings like the ones presented in this paper contribute to crisis management and preparedness, as risk identification exists as a crucial step in most risk management models [89]. Risk management models represent the processes that can be undertaken to manage risks. The scope of this study is in line with the first and second steps in the risk management model by Gray and Larson [88]. It suggests that to develop a typology of perceived risks that South African travelers have, the risks they perceive are identified (step one—risk identification) and then assessed (step two—risk assessment) with the use of the Delphi technique (qualitative risk analysis) and MCDA applications. Furthermore, destination recovery is highly dependent on the tourists' risk perception, which is crucial to understanding the importance tourists place on their safety and security [24,31,92]. Empirical-based studies to identify and assess relevant information in uncertain environments to discover appropriate strategies are very reasonable in the subsequent pandemic—and this paper hopes to have contributed to this.

Although selecting and defining interventions and criteria for risk perception control is context-specific, this study and the rating tool aimed to develop can be a starting point for local tourism organizations as part of a broader, MCDA-based, priority-setting process, such as the tool presented by Venhorst et al. [57] to assess breast cancer interventions. An essential step in the local use of the rating tool would be to investigate how tourists understand the tool and its components in their context. Users of the tool could, for example, select relevant stakeholders and establish a consultation panel. These stakeholders could then discuss the interventions, criteria, and scoring scales using democratic processes. After collecting the applicable (local) information, the tool could be used as an input for a performance matrix, followed by an interpretation and deliberation of the results of this matrix. The tool should be perceived as a simple and legitimate way to frame tourism policy discussions that are timelier and more balanced.

Due to this study being exploratory in nature, it provides initial insights and ideas. It could be considered the first step in operationalizing research questions qualitatively and quantitatively. The results of this study facilitate the identification of a structure that informs further investigation in a complex field. The results are intended as a tool for further elaboration and development both in terms of research and application. Future studies could conduct similar approaches using other multiple criteria techniques, such as Analytical Hierarchy Process (AHP), and carry out comparative analyses.

This study also proved that developing risk-rating techniques based on MCDA methods within risk assessment literature might be helpful. Developing tools informed by this methodology can assist decision-makers in identifying and evaluating the risk factors and redefining priorities for intervention [79]. Due to the incorporation of diverse stakeholders within this risk analysis process, the results can prove to be more familiar, transparent, and inclusive.

Additionally, further research could focus on the managerial implications of the results. Any such efforts, such as this research carried out, can be seen as a step toward contributing to the assessment of tourist risk perception and risk analyses. This research approach allowed for the dealing of both the dynamic nature of risk perceptions and its uncertainties and the qualitative and subjective aspects of travelers' value systems. The risk evaluation model built as a result of this study allows for the appraisal of destinations and strategies for interventions in terms of the degree to which objectives addressing tourist risk perceptions are achieved.

There are several limitations of this study. There may be limitations in terms of generalizing the results. These limitations may be observed concerning the sample size, the selection process, and the Delphi process. This case study singularity, in which it is hard to generalize from the research results to the broader, general population, is the main limitation of this research. From this perspective, future studies are recommended, including exploring and identifying other specific risk perceptions and applying the model

to different contexts. In this way, it can be consolidated as a vital instrument for supporting managerial decision-making in tourism companies.

The focus on participants who have traveled internationally in the last five years may also have limited the risk information collected. It may be argued that selecting a broader representation of the tourism industry (by, for example, including tour guides, travel agents, tourism managers, and practitioners) would have improved results regarding the research question and the exploratory purpose of the study. Future studies could focus on pursuing a more diversified panel.

Another limitation in this research is the existence of potentially overlapping criteria, which could be explained by a lack of a broader theory on the associations between criteria. The wide variety and diversity of respondent comments and views highlighted the difficulty of developing a clear, consensus-based, and exclusive criteria list and scoring scales. Therefore, it cannot be guaranteed that the perceived risk typology is exhaustive and mutually independent, which presents an issue as this is one of the core assumptions in MCDA [94]. Criteria should be identified for independence, and definitions should include distinctions between overlapping criteria. Furthermore, there are many different methods of dividing scoring scales into different categories and different ways of operationalizing the risk criteria. Therefore, further research could focus on more informed and context-specific categories for scoring scales.

Finally, the Delphi results merely reflect and are limited to participants' perceptions when conducting the survey, thus emerging concerning the state of the COVID-19 pandemic, participants' personal experience, situational factors, and knowledge of the topic. The study began at a time when the Omicron variant in South Africa had just started and concluded when the situation had considerably cooled down. This may have resulted in risk perceptions becoming minimized through the progressive rounds and presents a picture of the risk perceptions of the travel consumers not at the peak of the pandemic but rather as the situation was becoming less severe.

Author Contributions: P.A.P.: conceptualization, methodology, formal analysis, investigation, resources, data curation, writing—original draft, and visualization; L.F.G.: conceptualization, methodology, software, validation, investigation, visualization, supervision, and project administration; P.C.: conceptualization, validation, visualization, supervision, project administration, and funding acquisition; M.V.: conceptualization, validation, visualization, supervision, project administration, and funding acquisition; D.C.F.: conceptualization, validation, visualization, visualization, supervision, project administration, and funding acquisition. All authors have read and agreed to the published version of the manuscript.

Funding: This research was funded by Fundação para a Ciência e Tecnologia (UIDB/04625/2020).

Institutional Review Board Statement: Not applicable.

Informed Consent Statement: Informed consent was obtained from all subjects involved in the study.

Data Availability Statement: Data can be provided upon reasonable request.

Acknowledgments: The fifth author is grateful for the Foundation for Science and Technology's support through funding UIDB/04625/2020 from the research unit CERIS. The usual disclaimer applies.

Conflicts of Interest: This statement is to certify that all authors have seen and approved the submitted manuscript. We warrant that the article is the authors' original work. We warrant that the article has not received prior publication and is not under consideration for publication elsewhere. The authors also declare no conflict of interest.

References

- Novelli, M.; Gussing Burgess, L.; Jones, A.; Ritchie, B.W. 'no ebola . . . still doomed'—The ebola-induced tourism crisis. *Ann. Tour. Res.* 2018, 70, 76–87. [CrossRef] [PubMed]
- 2. Bush, T.; Pest Analysis of Coronavirus: Pandemic's 9 Impacts to World. PESTLE Analysis. Available online: https://pestleanalysis. com/coronavirus-pest-analysis (accessed on 12 October 2021).

- 3. WHO. Who Coronavirus (COVID-19) Dashboard. World Health Organization. 2021. Available online: https://Covid19.who.int/ (accessed on 30 November 2021).
- 4. Li, J.; Nguyen, T.H.; Coca-Stefaniak, J.A. Coronavirus impacts on post-pandemic planned travel behaviours. *Ann. Tour. Res.* 2021, *86*, 102964. [CrossRef] [PubMed]
- 5. Sigala, M. Tourism and COVID-19: Impacts and implications for advancing and resetting industry and research. *J. Bus. Res.* 2020, *117*, 312–321. [CrossRef]
- 6. Arndt, C.; Gabriel, S.; Robinson, S. *Assessing the Toll of COVID-19 Lockdown Measures on the South African Economy*; International Food Policy Research Institute: Washington, DC, USA, 2020. [CrossRef]
- Wen, J.; Kozak, M.; Yang, S.; Liu, F. COVID-19: Potential effects on Chinese citizens' lifestyle and travel. *Tour. Rev.* 2020, 76, 74–87. [CrossRef]
- 8. Gössling, S.; Scott, D.; Hall, C.M. Pandemics, tourism and global change: A rapid assessment of COVID-19. *J. Sustain. Tour.* **2020**, 29, 1–20. [CrossRef]
- UNWTO. World Tourism Organization. UNWTO. 2021. Available online: https://www.unwto.org/impact-assessment-of-the-Covid-19-outbreak-on-international-tourism (accessed on 30 October 2021).
- Bratić, M.; Radivojević, A.; Stojiljković, N.; Simović, O.; Juvan, E.; Lesjak, M.; Podovšovnik, E. Should I stay or should I go? tourists' COVID-19 risk perception and vacation behavior shift. *Sustainability* 2021, 13, 3573. [CrossRef]
- 11. Yang, Y.; Zhang, C.V.; Rickly, J.M. A review of early COVID-19 research in tourism: Launching the Annals of Tourism Research's Curated Collection on coronavirus and tourism. *Ann. Tour. Res.* **2021**, *91*, 103313. [CrossRef]
- 12. Li, S.R.; Ito, N. "Nothing can stop me!" perceived risk and travel intention amid the Covid-19 pandemic: A Comparative Study of Wuhan and Sapporo. *Inf. Commun. Technol. Tour.* **2021**, 2021, 490–503. [CrossRef]
- 13. Floyd, M.F.; Gibson, H.; Pennington-Gray, L.; Thapa, B. The effect of risk perceptions on intentions to travel in the aftermath of September 11, 2001. *J. Travel Tour. Mark.* **2004**, *15*, 19–38. [CrossRef]
- 14. Simpson, P.M.; Siguaw, J.A. Perceived travel risks: The Traveller Perspective and manageability. *Int. J. Tour. Res.* **2008**, *10*, 315–327. [CrossRef]
- 15. Conchar, M.P. An integrated framework for the conceptualization of consumers' perceived-risk processing. *J. Acad. Mark. Sci.* **2004**, *32*, 418–436. [CrossRef]
- 16. Sönmez, S.F.; Graefe, A.R. Determining future travel behavior from past travel experience and perceptions of risk and safety. *J. Travel Res.* **1998**, *37*, 171–177. [CrossRef]
- 17. Roehl, W.S.; Fesenmaier, D.R. Risk perceptions and pleasure travel: An exploratory analysis. *J. Travel Res.* **1992**, *30*, 17–26. [CrossRef]
- 18. Dolnicar, S. Understanding barriers to leisure travel: Tourist fears as a marketing basis. *J. Vacat. Mark.* 2005, *11*, 197–208. [CrossRef]
- 19. Lee, C.-K.; Song, H.-J.; Bendle, L.J.; Kim, M.-J.; Han, H. The impact of non-pharmaceutical interventions for 2009 H1N1 influenza on travel intentions: A model of goal-directed behavior. *Tour. Manag.* 2012, *33*, 89–99. [CrossRef] [PubMed]
- Matiza, T. Post-Covid-19 crisis travel behaviour: Towards mitigating the effects of perceived risk. J. Tour. Futures 2020, 8, 99–108. [CrossRef]
- 21. Shi, C.; Zhang, Y.; Li, C.; Li, P.; Zhu, H. using the Delphi method to identify risk factors contributing to adverse events in residential aged care facilities. *Risk Manag. Healthc. Policy* **2020**, *13*, 523–537. [CrossRef]
- 22. Bauer, R. Consumer Behaviour as Risk-taking. In *Dynamic Marketing for a Changing World*; Hancock, R., Ed.; American Marketing Association: Chicago, IL, USA, 1960; pp. 389–398.
- 23. Moutinho, L. Strategic Management in Tourism; CABI Publishing: Oxfordshire, UK, 2000.
- 24. Reisinger, Y.; Mavondo, F. Travel anxiety and intentions to travel internationally: Implications of Travel Risk Perception. *J. Travel Res.* 2005, 43, 212–225. [CrossRef]
- 25. Cui, F.; Liu, Y.; Chang, Y.; Duan, J.; Li, J. An overview of tourism risk perception. Nat. Hazards 2016, 82, 643–658. [CrossRef]
- Hasan, M.K.; Ismail, A.R.; Islam, M.D.F. Tourist risk perceptions and revisit intention: A critical review of literature. *Cogent Bus. Manag.* 2017, 4, 1412874. [CrossRef]
- 27. Tsaur, S.-H.; Tzeng, G.-H.; Wang, K.-C. Evaluating tourist risks from Fuzzy Perspectives. *Ann. Tour. Res.* **1997**, 24, 796–812. [CrossRef]
- 28. Fuchs, G.; Reichel, A. Tourist Destination Risk Perception: The Case of Israel. J. Hosp. Leis. Mark. 2006, 14, 83–108. [CrossRef]
- 29. Maser, B.; Weiermair, K. Travel decision-making: From the vantage point of perceived risk and information preferences. *J. Travel Tour. Mark.* **1998**, *7*, 107–121. [CrossRef]
- Rittichainuwat, B.N.; Chakraborty, G. Perceived travel risks regarding terrorism and disease: The case of Thailand. *Tour. Manag.* 2009, 30, 410–418. [CrossRef]
- 31. Lepp, A.; Gibson, H. Tourist roles, perceived risk and international tourism. Ann. Tour. Res. 2003, 30, 606–624. [CrossRef]
- 32. Pizam, A.; Jeong, G.-H.; Reichel, A.; van Boemmel, H.; Lusson, J.M.; Steynberg, L.; State-Costache, O.; Volo, S.; Kroesbacher, C.; Kucerova, J.; et al. The relationship between risk-taking, sensation-seeking, and the tourist behavior of Young Adults: A cross-cultural study. *J. Travel Res.* **2004**, *42*, 251–260. [CrossRef]
- Kozak, M.; Crotts, J.C.; Law, R. The impact of the perception of risk on international travellers. Int. J. Tour. Res. 2007, 9, 233–242.
 [CrossRef]

- 34. Chebli, A.; Foued, B.S. The impact of Covid-19 on tourist consumption behaviour: A perspective article. *J. Tour. Manag. Res.* 2020, 7, 196–207. [CrossRef]
- 35. An, M.; Lee, C.; Noh, Y. Risk factors at the travel destination: Their impact on air travel satisfaction and repurchase intention. *Serv. Bus.* **2010**, *4*, 155–166. [CrossRef]
- Boksberger, P.E.; Bieger, T.; Laesser, C. Multidimensional analysis of perceived risk in commercial air travel. *J. Air Transp. Manag.* 2007, 13, 90–96. [CrossRef]
- 37. Casidy, R.; Wymer, W. A risk worth taking: Perceived risk as moderator of satisfaction, loyalty, and willingness-to-pay premium price. *J. Retail. Consum. Serv.* **2016**, *32*, 189–197. [CrossRef]
- Chew, E.Y.; Jahari, S.A. Destination image as a mediator between perceived risks and revisit intention: A case of post-disaster Japan. *Tour. Manag.* 2014, 40, 382–393. [CrossRef]
- 39. Çetinsöz, B.C.; Ege, Z. Impacts of perceived risks on tourists' revisit intentions. Anatolia 2013, 24, 173–187. [CrossRef]
- 40. Fuchs, G.; Reichel, A. An exploratory inquiry into destination risk perceptions and risk reduction strategies of first time vs. repeat visitors to a highly volatile destination. *Tour. Manag.* **2011**, *32*, 266–276. [CrossRef]
- Quintal, V.A.; Lee, J.A.; Soutar, G.N. Risk, uncertainty and the theory of planned behavior: A tourism example. *Tour. Manag.* 2010, 31, 797–805. [CrossRef]
- 42. Jin, N.; Line, N.D.; Merkebu, J. The impact of Brand Prestige on trust, perceived risk, satisfaction, and loyalty in upscale restaurants. *J. Hosp. Mark. Manag.* **2015**, *25*, 523–546. [CrossRef]
- 43. Li, N.; Murphy, W.H. Prior consumer satisfaction and alliance encounter satisfaction attributions. *J. Consum. Mark.* 2013, *30*, 371–381. [CrossRef]
- Chien, P.M.; Sharifpour, M.; Ritchie, B.W.; Watson, B. Travelers' health risk perceptions and protective behavior: A psychological approach. J. Travel Res. 2017, 56, 744–759. [CrossRef]
- Jonas, A.; Mansfeld, Y.; Paz, S.; Potasman, I. Determinants of health risk perception among low-risk-taking tourists traveling to developing countries. J. Travel Res. 2010, 50, 87–99. [CrossRef]
- 46. Shaw, G.; Saayman, M.; Saayman, A. Identifying risks facing the South African tourism industry. S. Afr. J. Econ. Manag. Sci. 2012, 15, 190–206. [CrossRef]
- 47. Schroeder, A.; Pennington-Gray, L. Perceptions of crime at the Olympic Games. J. Vacat. Mark. 2014, 20, 225–237. [CrossRef]
- Chinazzi, M.; Davis, J.T.; Ajelli, M.; Gioannini, C.; Litvinova, M.; Merler, S.; Pastore y Piontti, A.; Mu, K.; Rossi, L.; Sun, K.; et al. The effect of travel restrictions on the spread of the 2019 novel coronavirus (COVID-19) outbreak. *Science* 2020, *368*, 395–400. [CrossRef] [PubMed]
- 49. Zhan, L.; Zeng, X.; Morrison, A.M.; Liang, H.; Coca-Stefaniak, J.A. A risk perception scale for travel to a crisis epicentre: Visiting Wuhan after COVID-19. *Curr. Issues Tour.* **2022**, *25*, 150–167. [CrossRef]
- 50. Lee, W.S.; Park, S.; Jung, J.; Mun, S.; Jung, J. A study on tourists' perceived risks from COVID-19 using Q-methodology. *Asia Pac. J. Tour. Res.* **2021**, *26*, 1057–1069. [CrossRef]
- 51. Li, Z.; Zhang, S.; Liu, X.; Kozak, M.; Wen, J. Seeing the invisible hand: Underlying effects of COVID-19 on tourists' behavioral patterns. *J. Destin. Market. Manag.* 2020, *18*, 100502. [CrossRef]
- 52. Mao, C.-K.; Ding, C.G.; Lee, H.-Y. Post-SARS tourist arrival recovery patterns: An analysis based on a catastrophe theory. *Tour. Manag.* **2010**, *31*, 855–861. [CrossRef] [PubMed]
- Latin American Digital Beat. Negative impact on Mexican Tourism Continues from April Outbreak of Swine Flu. 2009. Available online: https://digitalrepository.unm.edu/sourcemex (accessed on 21 May 2023).
- 54. El Gibari, S.; Gómez, T.; Ruiz, F. Building composite indicators using multicriteria methods: A Review. J. Bus. Econ. 2018, 89, 1–24. [CrossRef]
- 55. Santana, P.; Freitas, Â.; Stefanik, I.; Costa, C.; Oliveira, M.; Rodrigues, T.C.; Vieira, A.; Ferreira, P.L.; Borrell, C.; Dimitroulopoulou, S.; et al. Advancing tools to promote health equity across European Union regions: The Euro-Healthy Project. *Health Res. Policy Syst.* 2020, *18*, 18. [CrossRef]
- Van Schoubroeck, S.; Springael, J.; Van Dael, M.; Malina, R.; Van Passel, S. Sustainability Indicators for biobased chemicals: A Delphi study using multicriteria decision analysis. *Resour. Conserv. Recycl.* 2019, 144, 198–208. [CrossRef]
- Venhorst, K.; Zelle, S.G.; Tromp, N.; Lauer, J.A. Multi-criteria decision analysis of breast cancer control in low- and middleincome countries: Development of a rating tool for policymakers. *Cost-Eff. Resour. Alloc.* 2014, 12, 13. [CrossRef]
- Vidal, L.-A.; Marle, F.; Bocquet, J.-C. Using a Delphi process and the Analytic Hierarchy Process (AHP) to evaluate the complexity of projects. *Expert Syst. Appl.* 2011, 38, 5388–5405. [CrossRef]
- Vieira, A.C.L.; Oliveira, M.D.; Bana e Costa, C.A. Enhancing knowledge construction processes within multicriteria decision analysis: The Collaborative Value Modelling Framework. *Omega* 2020, 94, 102047. [CrossRef]
- Hasson, F.; Keeney, S.; McKenna, H. Research guidelines for the Delphi Survey Technique. J. Adv. Nurs. 2000, 32, 1008–1015. [CrossRef] [PubMed]
- 61. Rowe, G.; Wright, G. The Delphi technique: Past, present, and future prospects—Introduction to the special issue. *Technol. Forecast. Soc. Change* **2011**, *78*, 1487–1490. [CrossRef]
- 62. Beiderbeck, D.; Frevel, N.; von der Gracht, H.A.; Schmidt, S.L.; Schweitzer, V.M. Preparing, conducting, and analyzing Delphi Surveys: Cross-disciplinary practices, New Directions, and advancements. *MethodsX* **2021**, *8*, 101401. [CrossRef] [PubMed]
- 63. Cunliffe, S. Forecasting Risks in the Tourism Industry Using the Delphi Technique. Tourism 2002, 50, 31-41.

- 64. von Bergner, N.M.; Lohmann, M. Future challenges for Global Tourism. J. Travel Res. 2014, 53, 420–432. [CrossRef]
- 65. Huang, I.B.; Keisler, J.; Linkov, I. Multi-criteria decision analysis in Environmental Sciences: Ten Years of applications and Trends. *Sci. Total Environ.* 2011, 409, 3578–3594. [CrossRef]
- 66. Kaynak, E.; Bloom, J.; Leibold, M. Using the Delphi technique to predict future tourism potential. *Mark. Intell. Plan.* **1994**, *12*, 18–29. [CrossRef]
- 67. European Centre for Disease Prevention and Control. *Best Practices in Ranking Emerging Infectious Disease Threats;* ECDC: Stockholm, Sweden, 2015; pp. 1–38.
- 68. Botti, L.; Peypoch, N. Multicriteria electre method and destination competitiveness. *Tour. Manag. Perspect.* **2013**, *6*, 108–113. [CrossRef]
- 69. Carayannis, E.G.; Ferreira, F.A.F.; Bento, P.; Ferreira, J.J.M.; Jalali, M.S.; Fernandes, B.M.Q. Developing a socio-technical evaluation index for Tourist Destination Competitiveness using cognitive mapping and MCDA. *Technol. Forecast. Soc. Chang.* **2018**, *131*, 147–158. [CrossRef]
- Cracolici, M.F.; Nijkamp, P. The attractiveness and competitiveness of tourist destinations: A Study of Southern Italian regions. *Tour. Manag.* 2008, 30, 336–344. [CrossRef]
- Jardim, J.; Baltazar, M.; Silva, J.; Vaz, M. Airports operational performance and efficiency evaluation based on multicriteria decision analysis (MCDA) and data envelopment analysis (DEA) Tools. J. Spat. Organ. Perform. 2015, 3, 296–310.
- 72. Bana e Costa, C.A.; Fernandes, T.G.; Correia, P.V. Prioritisation of public investments in social infrastructures using multicriteria value analysis and decision conferencing: A case study. *Int. Trans. Oper. Res.* 2006, 13, 279–297. [CrossRef]
- 73. Okoli, C.; Pawlowski, S.D. The Delphi method as a research tool: An example, design considerations and applications. *Inf. Manag.* **2004**, *42*, 15–29. [CrossRef]
- 74. Boulkedid, R.; Abdoul, H.; Loustau, M.; Sibony, O.; Alberti, C. Using and reporting the Delphi Method for Selecting Healthcare Quality Indicators: A Systematic Review. *PLoS ONE* **2011**, *6*, e20476. [CrossRef]
- 75. Freitas, A.; Santana, P.; Oliveira, M.D.; Almendra, R.; Bana e Costa, J.C.; Bana e Costa, C.A. Indicators for evaluating European Population Health: A Delphi selection process. *BMC Public Health* **2018**, *18*, 557. [CrossRef]
- 76. Longaray, A.; Ensslin, L.; Ensslin, S.; Alves, G.; Dutra, A.; Munhoz, P. Using MCDA to evaluate the performance of the logistics process in public hospitals: The case of a Brazilian teaching hospital. *Int. Trans. Oper. Res.* **2018**, *25*, 133–156. [CrossRef]
- 77. Bana e Costa, C.A.; De Corte, J.; Vansnick, J. Macbeth. Int. J. Inf. Technol. Decis. Mak. 2012, 11, 359–387. [CrossRef]
- 78. Bana e Costa, C.A.; Chagas, M.P. A career choice problem: An example of how to use Macbeth to build a quantitative value model based on qualitative value judgments. *Eur. J. Oper. Res.* **2004**, *153*, 323–331. [CrossRef]
- 79. Bana e Costa, C.A.; Lopes, D.F.; Oliveira, M.D. Improving risk matrices using the Macbeth approach for multicriteria value measurement. *Proc. Maint. Perform. Meas. Manag. (MPMM) Conf.* **2014**, 2014, 189–195. [CrossRef]
- Moonasar, D.; Pillay, A.; Leonard, E.; Naidoo, R.; Mngemane, S.; Ramkrishna, W.; Jamaloodien, K.; Lebese, L.; Chetty, K.; Bamford, L.; et al. COVID-19: Lessons and experiences from South Africa's first surge. *BMJ Global Health* 2021, 6, e004393. [CrossRef] [PubMed]
- 81. Rebell, B.; How to Manage the New Financial Risks of Vacation Travel. Tally. Available online: https://www.meettally.com/ blog/how-to-manage-the-new-financial-risks-of-vacation-travel (accessed on 30 December 2021).
- 82. Bana e Costa, C.A.; Lourenço, J.C.; Oliveira, M.D.; Bana e Costa, J.C. A socio-technical approach for Group Decision Support in Public Strategic Planning: The Pernambuco PPA case. *Group Decis. Negot.* **2013**, *23*, 5–29. [CrossRef]
- 83. Ren, M.; Park, S.; Xu, Y.; Huang, X.; Zou, L.; Wong, M.S.; Koh, S.-Y. Impact of the COVID-19 pandemic on travel behavior: A case study of domestic inbound travelers in Jeju, Korea. *Tour. Manag.* **2022**, *92*, 104533. [CrossRef]
- 84. Shin, H.; Nicolau, J.L.; Kang, J.; Sharma, A.; Lee, H. Travel decision determinants during and after COVID-19: The role of Tourist Trust, travel constraints, and attitudinal factors. *Tour. Manag.* 2022, *88*, 104428. [CrossRef]
- 85. Park, I.-J.; Kim, J.; Kim, S.; Lee, J.C.; Giroux, M. Impact of the COVID-19 pandemic on travelers' preference for crowded versus non-crowded options. *Tour. Manag.* 2021, *87*, 104398. [CrossRef] [PubMed]
- Zenker, S.; Braun, E.; Gyimóthy, S. Too afraid to travel? development of a pandemic (COVID-19) Anxiety Travel Scale (PATS). *Tour. Manag.* 2021, 84, 104286. [CrossRef]
- 87. Buhalis, D. Strategic use of information technologies in the tourism industry. Tour. Manag. 1998, 19, 409–421. [CrossRef]
- 88. Gray, C.; Larson, E. Project Management: The Managerial Process, 7th ed.; Mcgraw-Hill Education: New York, NY, USA, 2018.
- 89. Burke, R. Project Management: Planning and Control Techniques, 3rd ed.; John Wiley & Sons Ltd.: Hoboken, NJ, USA, 2000.
- 90. Ritchie, B.W. Chaos, crises and disasters: A strategic approach to crisis management in the tourism industry. *Tour. Manag.* 2004, 25, 669–683. [CrossRef]
- 91. Karl, M. Risk and uncertainty in travel decision-making: Tourist and Destination Perspective. J. Travel Res. 2018, 57, 129–146. [CrossRef]
- Williams, A.M.; Baláž, V. Tourism, risk tolerance and competences: Travel Organization and tourism hazards. *Tour. Manag.* 2013, 35, 209–221. [CrossRef]

- 93. Santana, G. Crisis Management and tourism. J. Travel Tour. Mark. 2004, 15, 299–321. [CrossRef]
- 94. Keeney, S.; Hasson, F.; McKenna, H.P. A critical review of the Delphi technique as a research methodology for nursing. *Int. J. Nurs. Stud.* **2001**, *38*, 195–200. [CrossRef] [PubMed]

Disclaimer/Publisher's Note: The statements, opinions and data contained in all publications are solely those of the individual author(s) and contributor(s) and not of MDPI and/or the editor(s). MDPI and/or the editor(s) disclaim responsibility for any injury to people or property resulting from any ideas, methods, instructions or products referred to in the content.